

How to use eWater effectively

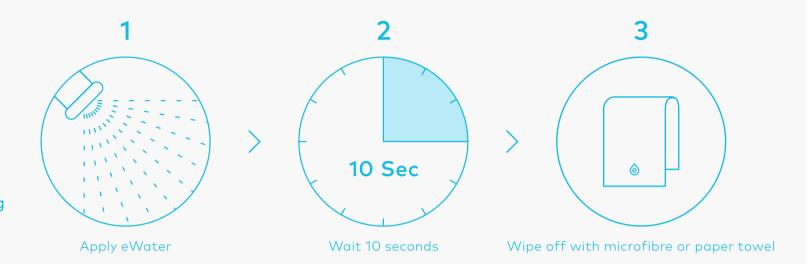
www.ewatersystems.com

eWater Cleaner

Multipurpose cleaner. Use wherever there is dirt or grime.

TIP

For improved cleaning mix Warm Water with Cleaning Solution.

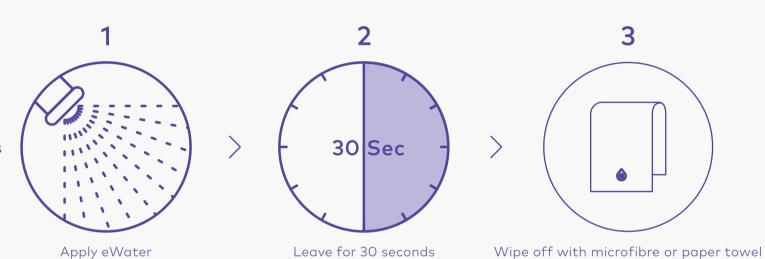


eWater Neutral

pH neutral, sanitising cleaner.

Use for cleaning floors, bathrooms, removing odours and other hard surfaces.

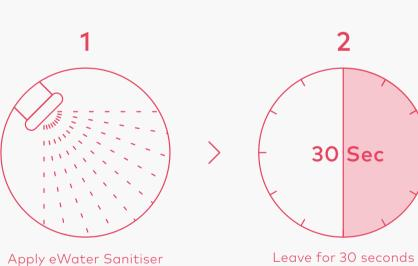
Prepare by mixing cleaner and sanitiser solution at 1:1 Ratio.

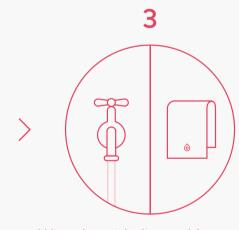


eWater Sanitiser

An effective, quick contact anti-bacterial sanitiser for all surfaces, hands and food contact applications.

Sanitise after cleaning if required.





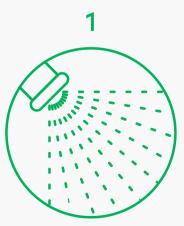
Wipe dry with disposable toweling or allow to air dry.

eWater Disinfectant

Commercial Grade Hard Surface Disinfectant.

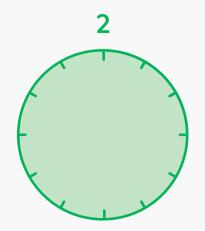
TGA listed to kill Coronaviruses including COVID-19.

Use on all hard surfaces.

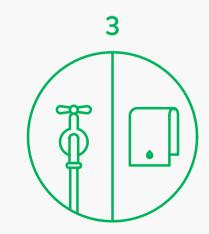


after cleaning

Apply eWater Disinfectant after cleaning



Leave for the required time indicated in the directions for use or on label.



Wipe dry with disposable toweling or allow to air dry.

Non hazardous

